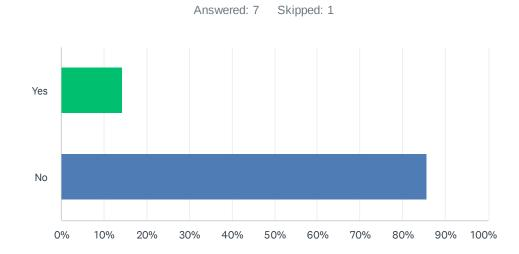
Q1 Have you filled this feedback form out before?



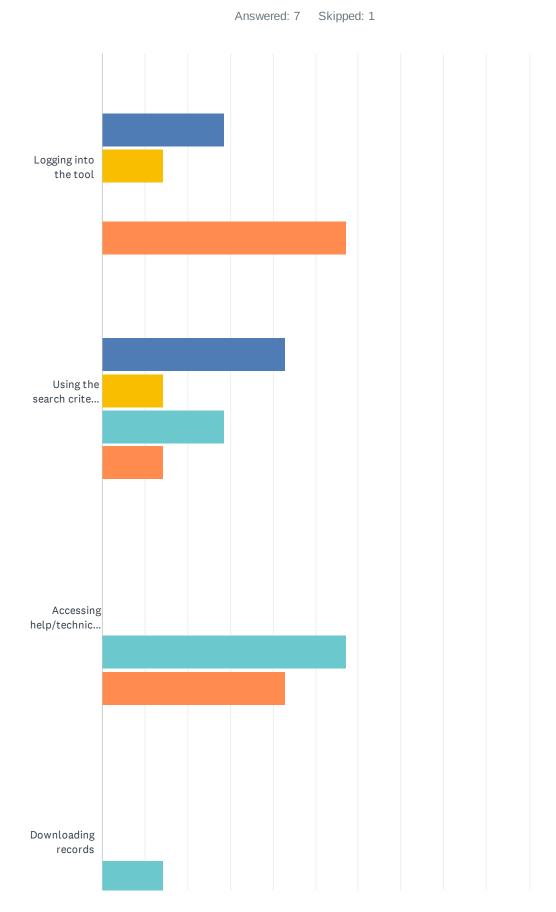
ANSWER CHOICES	RESPONSES	
Yes	14.29%	1
No	85.71%	6
TOTAL		7

Q2 Name/Email

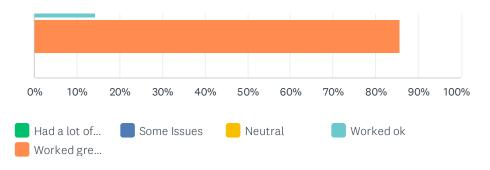
Answered: 8 Skipped: 0

ANSWER CHOICES	RESPONSES	
Name	100.00%	8
Company	0.00%	0
Address	0.00%	0
Address 2	0.00%	0
City/Town	0.00%	0
State/Province	0.00%	0
ZIP/Postal Code	0.00%	0
Country	0.00%	0
Email Address	100.00%	8
Phone Number	0.00%	0

Q3 What was your overall experience using the tool today?

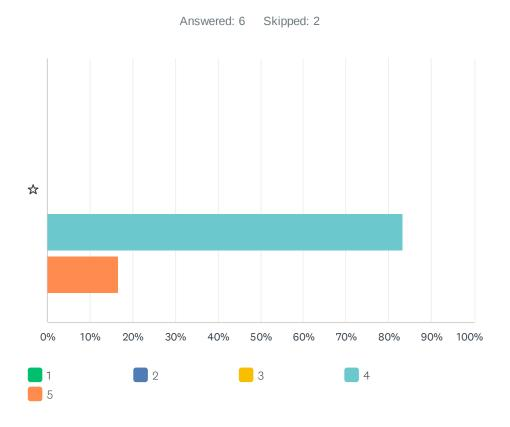


Literature Gateway Feedback Form



	HAD A LOT OF ISSUES	SOME ISSUES	NEUTRAL	WORKED OK	WORKED GREAT	TOTAL	WEIGHTED AVERAGE
Logging into the tool	0.00%	28.57% 2	14.29% 1	0.00%	57.14% 4	7	3.86
Using the search criteria filters	0.00%	42.86% 3	14.29% 1	28.57%	14.29% 1	7	3.14
Accessing help/technical documentation	0.00%	0.00%	0.00%	57.14% 4	42.86% 3	7	4.43
Downloading records	0.00%	0.00%	0.00%	14.29% 1	85.71% 6	7	4.86

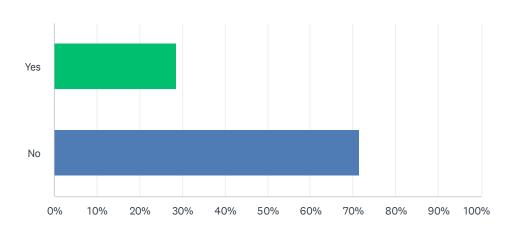
Q4 How well did the tool serve your research needs?



	1	2	3	4	5	TOTAL	WEIGHTED AVERAGE	
☆	0.00%	0.00%	0.00%	83.33% 5	16.67% 1	6		4.17

Q5 Did you run into any issues/bugs

Answered: 7 Skipped: 1



ANSWER CHOICES	RESPONSES	
Yes	28.57%	2
No	71.43%	5
TOTAL		7

Q6 Bug/Issue

Answered: 1 Skipped: 7

Q7 Is there a paper that you believe should be added to the tool? If so, please provide citation information.

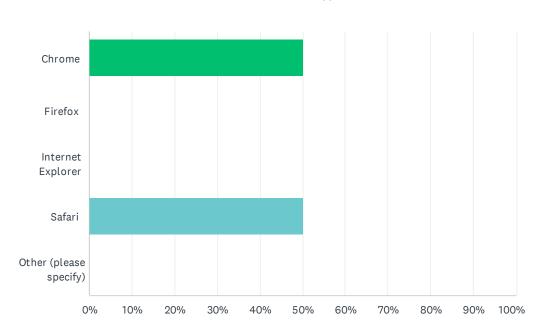
Answered: 1 Skipped: 7

Q8 What size screen were you using during testing (best guess fine)

Answered: 3 Skipped: 5

Q9 What browser(s) were you using during testing?





ANSWER CHOICES	RESPONSES	
Chrome	50.00%	1
Firefox	0.00%	0
Internet Explorer	0.00%	0
Safari	50.00%	1
Other (please specify)	0.00%	0
Total Respondents: 2		

Q10 Any additional feedback?

Answered: 1 Skipped: 7